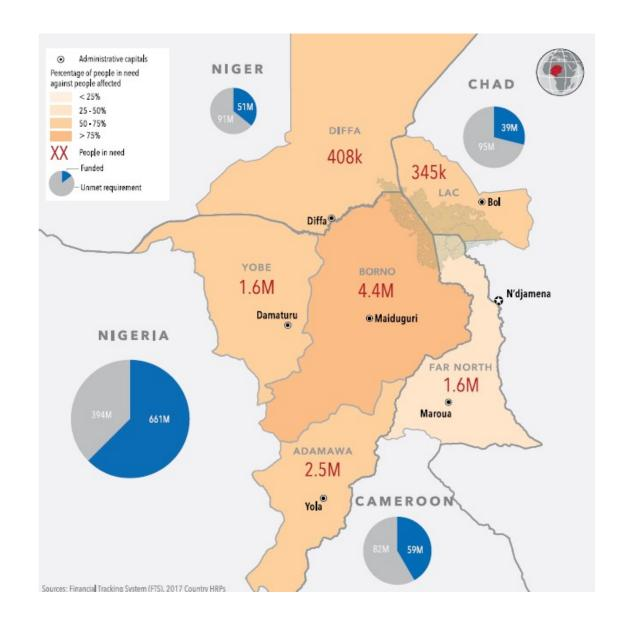
### **Lake Chad Basin**







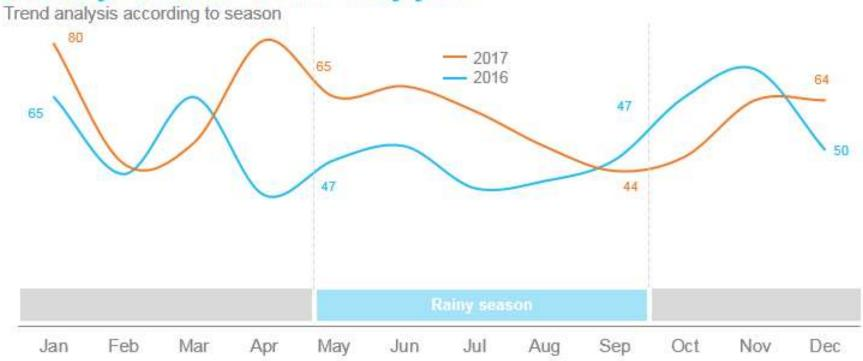
# Monitoring and Reporting Mechanism (MRM) on Grave Violations Nigeria - 2017

Table on Persons affected (including children) by Landmine/IED/PBIED as of December, 2017													
		Killed						Injured					
Type of Incidents	Incident s	Boys	Girls	unknown child	Male	Female	Unknow n adult	Boys	Girls	unknow n child	Male	Female	Unknown adult
PBIED	77	208	288	70	127	50	164	117	35	4	172	57	323
Landmine/UXO	14	2	-	2	10	-	5	-	-	15	6	-	5
IED	13	-	8	37	4	-	11	-	-	7	10	-	-
	104	210	296	109	141	50	180	117	35	26	188	57	328

Summary									
	Killed	Injured	Total Causalities						
Children	615	178	793						
Adults	371	573	944						
Persons	986	751	1,737						



## Security incidents overview by year



The overall number of attacks increased by 16.8% in 2017, compared to the previous year.

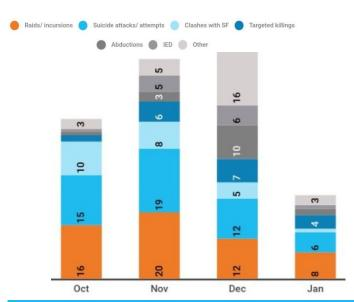
Source: UN-DSS, UN-DPA, UNDP, OCHA, IOM, UNOCC, ACLED UNITED NATIONS | UNOCC



## Types of attacks

October 2017 - 15 January 2018

#### **Types of attacks**



#### **Attacks on security forces**



Photos of attack on Kanama army barracks by Boko Haram on 30 Dec 2017

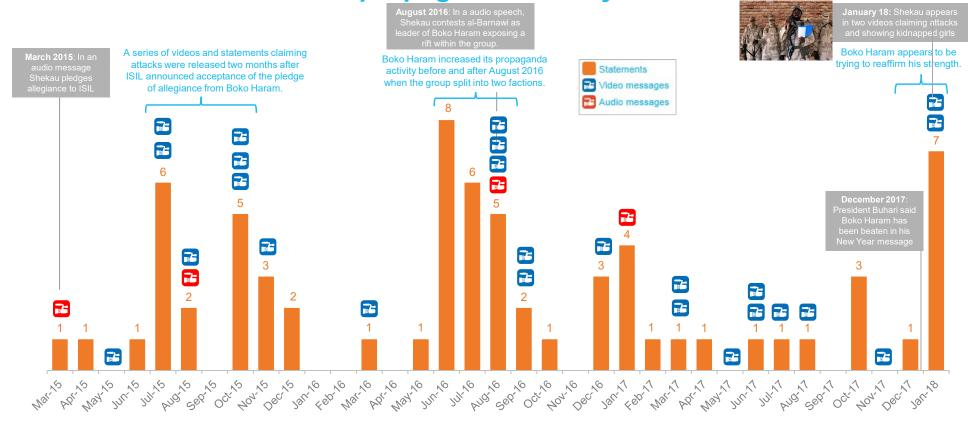


The most common type of attacks conducted by Boko Haram continue to be raids and suicide bombings. Attacks on security forces continue and are often claimed publicly to demonstrate strength.

Source: SITE International Intelligence Group, UN-DSS, UNOCC, ACLED



### Overview of Boko Haram propaganda activity since March 2015



 $Source: SITE\ Intelligence\ Group,\ ISS\ review\ of\ Boko\ Haram's\ public\ messages\ (March\ 2017), Open\ Sources$