

## Update from the United Nations Inter-Agency Coordination Group - Mine Action

Mine Action Support Group Meeting 9 October 2015 Agnès Marcaillou, UN IACG-MA Chair, UNMAS Director



Legal frameworks

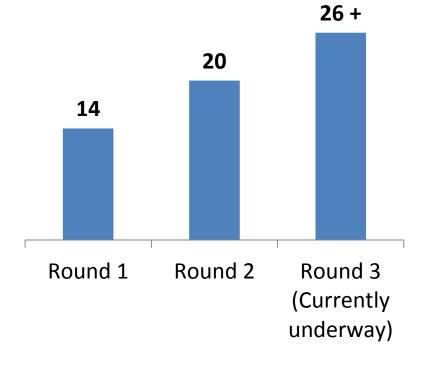
- GA resolution on Assistance in Mine Action (16 October 2015)
- First Review Conference of States Parties to the Convention on Cluster Munitions (CCM) – (Dubrovnik, September 2015)
- Meetings of States Parties to the Convention on Certain Conventional Weapons (CCW) (Geneva, 9-13 November 2015)



## The Monitoring and Evaluation (M&E) Mechanism

- UN inter-agency tool monitoring implementation of the UN Strategy for Mine Action 2013-2018.
- Successfully launched broad participation and engagement.
- Findings constitute important contributions to several UN initiatives.

Number of countries and territories participating





## Country Characteristics: The UN in Mine Action

- Dataset of 88 mine-affected countries and territories; roughly half have a UN mine action presence.
- 36.7% (32) Heavily or Very Heavily contaminated; the UN supports mine action in 84%. (Landmine Monitor)
- 40% face governance challenges; the UN supports mine action in 71%. (The Polity Project, Center for Systemic Peace)

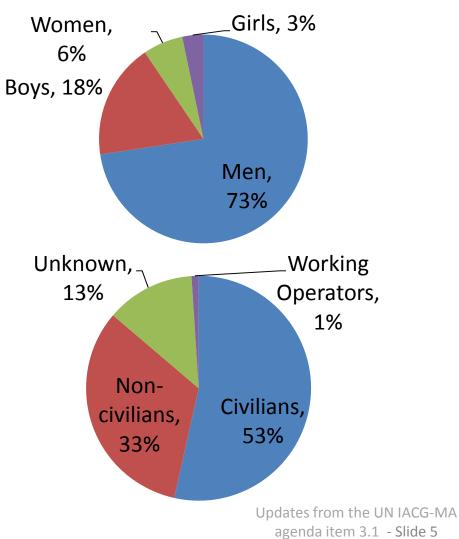
Mine-affected countries/territories	All	UN supports mine action
Experiencing violent conflict (Uppsala Conflict Data Programme)	38.6%	52%
Middle income (The World Bank)	60.2%	40.9%
Low income (The World Bank)	28.8%	59%



• Men and boys

are 91% of mine/ERW and 85% of IED casualties.

 Civilians are 53% of mine/ERW and 60% of IED casualties.



#### PA1 Risk info! Seasonal migration! Petra Aldrich, 7/10/2015

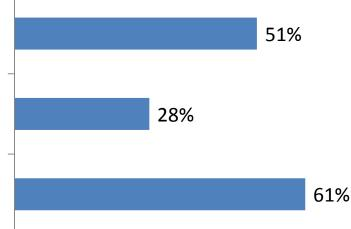


## Findings: Strategic Objective 1 – Risk Reduction

Per cent of identified BAC & minefield SHA and CHA that has been released.

Per cent of identified BAC & minefield SHA and CHA that has been cleared.

Average per cent of contaminated land in participating countries/territories that has been surveyed to identify contamination.\*



#### **Clearance of affected infrastructure:**

- 63% km<sup>2</sup> of roads suspected or confirmed hazardous have been cleared;
- 40% hec<sup>2</sup> agricultural land suspected or confirmed hazardous have been cleared;

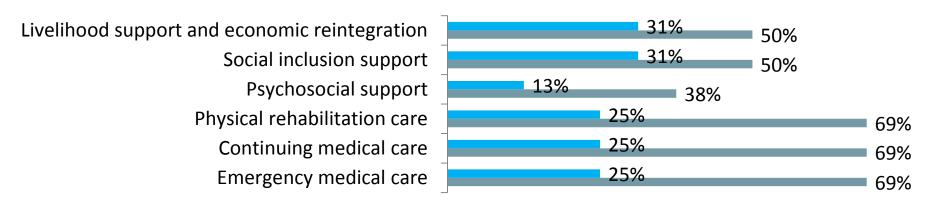
#### Mine/ERW Risk Education:

• Cumulatively as of 3 Dec 2014, 10 million risk education sessions had been conducted, reaching 34 million people.



Findings: Strategic Objective 2 – Victim Assistance Response

- 59% have a disability policy; 59% reference mine/ERW victims and survivors;
- UN efforts support services provided less frequently to complement national efforts and help ensure access to broadest range of services.



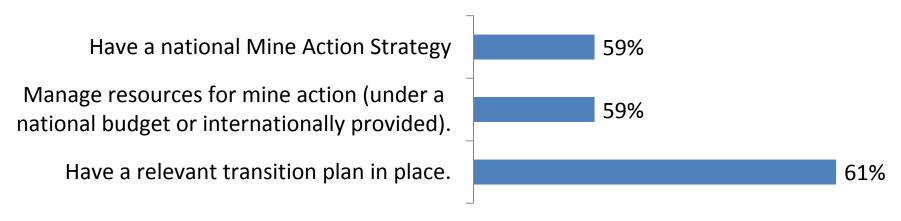
Percent of countries/territories in which the UN supports service provision

Percent of countries/territories in which national authorities provide victim assistance



## Findings: Strategic Objective 3 – National Ownership

### **Percent of National Authorities**



#### **On Transition Plans**

45% of transitions plans include a regular transition monitoring process. PA2

#### **National Capacity Assessment**

• Areas of highest capacity need: resource mobilization, victim assistance, procurement of mine action services, and marking, fencing, survey, and clearance.

Slide 8

#### PA2 Something more Petra Aldrich, 7/10/2015



# Findings: Strategic Objective 4 – International Frameworks and Instruments

### **On International Frameworks and Instruments:**

- Proportion of countries who are signatories to the Anti-personnel Mine Ban Convention (APBMC) higher among countries in which the UN supports mine action.
- Countries that have acceded to the APMBC are more likely also to have acceded to the Convention on Cluster Munitions (CCM);

**On UN Multilateral Frameworks** : Recognition of mine action in Security Council and General Assembly resolutions (since 2013)

 25% of Security Council and General Assembly resolutions on peace and security, human rights, gender, development, and humanitarian reference mine action;

Mine action reflected in ceasefire and peace agreements (since 2013)

• 23% of ceasefire and peace agreements include or reflect mine action;



Report of the Secretary-General to the 70<sup>th</sup> Session of the General Assembly

• M&E Mechanism findings fed into the Report of Secretary-General on Assistance in Mine Action.

## Highlights from the Report

- Overview of trends in the mine action sector;
- Update on the status of international mine action legislation;
- Presents the mid-term review of the Strategy.
- Concludes with observations and recommendations from the Secretary-General.



## **Outreach & Advocacy**

- UN Mine Action Portfolio
- UN Mine Action Gateway
- "More than Mines"
- MASG Trip to Colombia
- National Director's Meeting
- SG's Report





# Strengthening UN Transparency, Accountability and Efficiency

- International Public Sector Accounting Standards (IPSAS).
- UMOJA





## Updates on Iraq, Syria and Yemen



Current UN reforms and change agenda for financial and budgetary matters - agenda item 2 - Slide 13